

HOW DO I...

USE THE HOW-TO GUIDES?

Combining the right guides can help you find the best resources to accomplish your goals. Use the chart provided below to choose the appropriate guides to best serve your needs or build your own!


























I AM A...

Small business owner

Community organization

Individual with big ideas

Mix and match

			
			
+	+	+	+
			
+	+	+	+
			
+	+	+	+
			
	+	+	+
			
	+		+
			

GETTING STARTED

1 DEFINE YOUR SCALE. Are you a group or an individual? Are you a business, a community, or an organization? What scale are your projects?

2 COLLECT A SET OF HOW-TO GUIDES. Use the chart above to determine which guides will be helpful. Pick up the guides that correspond to the color in the chart. Using a combination of guides can ensure that you get the most information for your projects.